C30619, C30641, C30642, C30665 and C30723 Series Large Area InGaAs PIN Photodiodes



This family of large-area InGaAs PIN photodiodes provides high responsivity from 800nm to 1700nm for applications including optical power meters, fiber optic test equipment, near-IR spectroscopy and instrumentation.

All devices are planar passivated and feature low capacitance for extended bandwidth, and high shunt resistance for maximum sensitivity. Typical devices feature well than 1 % non-linearity to optical powers of greater than +13dBm (20mW), and uniformity within 2% across the detector active area. Typical responsivity of 0.2A/W at 850nm for our large-area InGaAs devices allows use of a single detector in fiber optic test instrumentation designed to operate at 850, 1300 and 1550nm.

Devices are available with active areas from 0.5mm to 5.0mm in TO-type packages.

Recognizing that different applications have different performance requirements, Excelitas offers a wide range of customization of these photodiodes to meet your design challenges. Responsivity and noise screening, custom device testing, packaging with thermoelectric coolers for increased sensitivity, customized ceramic sub-mounts and other application-specific solutions are available.

Key Features

- Available in various packages
- 0.5 to 5mm diameters
- High responsivity at 1300 and 1550 nm
- Low capacitance
- High linearity
- RoHS Compliant

Applications

- Optical power meter
- Fiber optic test equipment
- Near-IR spectroscopy
- Laser profiling stations
- Instrumentation

Table 1 – Mechanical Characteristics

Parameter	Symbol	C30619GH	C30641GH	C30642GH	C30665GH	C30723GH	Unit
Shape		Circular	Circular	Circular	Circular	Circular	
Photosensitive Surface: Useful area Useful diameter	A d	0.2 0.5	0.8 1	3.1 2	7 3	19.6 5	mm² mm
Package Type ¹		TO-18	TO-18	TO-5	TO-5	TO-8	
Window Type		Flat Glass					

¹ C30619, C30641 and C30642 types are available with TE coolers in TO-66 packages on custom basis.

Table 2 – Electro-Optical Characteristics (C30619GH, C30641GH)

Test conditions: Case temperature = 22°C

Parameter	Symbol	C30619GH			C30641GH			Units
		Minimum	Typical	Maximum	Minimum	Typical	Maximum	
Reverse operating voltage	V _{op}	0	5	V _{br} - 5V	0	5	V _{br} - 5V	V
Breakdown voltage	V _{br}	20	80		20	80		V
Responsivity at 850nm at 1300nm at 1550nm	R	0.10 0.80 0.85	0.20 0.90 0.95		0.10 0.80 0.85	0.20 0.90 0.95		A/W
Shunt Resistance ¹ (V _{op} =10mV)		10	250		5	50		MΩ
Dark Current ²	l _d		1	20		5	50	nA
Noise current (10KHz, 1.0 Hz)	i _n		0.02	0.10		0.04	0.15	pA/√Hz
Capacitance $V_{op} = 0 V$ $V_{op} = 5 V$	C _d		20 8	30 10		100 40	125 50	pF
Bandwidth (-3dB, RL=50Ω, at V _{op} typical)			350			75		MHz
Maximum Forward Current	IF			10			10	mA
Maximum Photocurrent	J _p			100			100	mA
Power Dissipation				100			100	mW
Storage Temperature	T_{stg}	-60		125	-60		125	°C
Operating Temperature	To	-40		85	-40		85	°C

¹ Selected devices with higher shunt resistance are available to special order.

 2 Dark current measurements made under the following conditions: C30619GH (V_{op} = 5V) ; C30641GH (V_{op} = 2V).

Table 3 – Electro-Optical Characteristics (C30642GH, C30665GH)

Test conditions: Case temperature = 22°C

Parameter	Symbol	C30642GH			C30665GH			Units
		Minimum	Typical	Maximum	Minimum	Typical	Maximum	
Reverse operating voltage	V _{op}	0	5	V _{br} - 5V	0	5	V _{br} - 5V	V
Breakdown voltage	V_{br}	15	50		10	50		V
Responsivity 850nm 1300nm 1550nm	R	0.10 0.80 0.85	0.20 0.90 0.95		0.10 0.80 0.85	0.20 0.90 0.95		A/W
Shunt Resistance1 (V _{op} =10mV)		2	25		1	10		MΩ
Dark Current (Vop = 10V)	l _d		10			25		nA
Noise Current (10KHz, 1.0 Hz)	in		0.03	0.15		0.04	0.20	pA/√Hz
Capacitance at V _{op} = 0V at V _{op} = 5V	C _d		450 150	500		1000 300	1250	pF
Bandwidth (-3dB, RL=50Ω, at Vop typical)			20			10		MHz
Maximum Forward Current	١ _F			10			10	mA
Maximum Photocurrent	Jp			100			100	mA
Power Dissipation				100			100	mW
Storage Temperature	T _{stg}	-60		125	-60		125	°C
Operating Temperature	T₀	-40		85	-40		85	°C

¹ Selected devices with higher shunt resistance are available to special order.

Table 4 – Electro-Optical Characteristics (C30723GH) Test conditions: Case temperature = 22°C

Parameter	Symbol	ol C30723GH				
		Minimum	Typical	Maximum		
Reverse operating voltage	V_{op}	0	5	V _{br} - 5V	V	
Breakdown voltage (V _{br})	V_{br}	10	50		V	
Responsivity at 850nm at 1300nm at 1550nm	R	0.10 0.80 0.85	0.20 0.90 0.95		A/W	
Shunt Resistance ¹ (V _{op} =10mV)			5		MΩ	
Dark Current (V _{op} = 10V)	l _d		140		nA	
Capacitance ($V_{op}= 2V$)	Cd		950		рF	
Bandwidth (-3dB, RL=50Ω, at V _{op} typical)			3		MHz	
Maximum Forward Current	I _F			10	mA	
Maximum Photocurrent	Jp			100	mA	
Power Dissipation				250	mW	
Storage Temperature	T_{stg}	-60		125	°C	
Operating Temperature	Τo	-40		85	°C	

¹ Selected devices with higher shunt resistance are available to special order.

Photodiode C30619, C30641, C30642, C30665 and C30723 Series Large Area InGaAs PIN Photodiodes

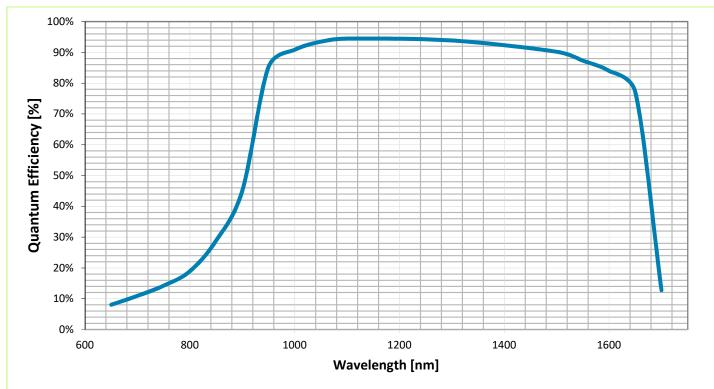
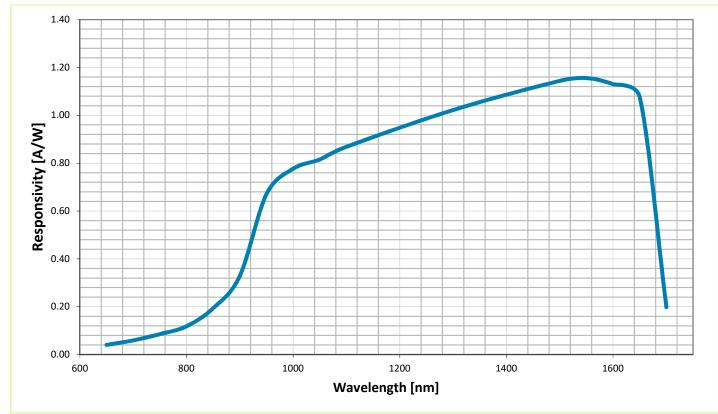




Figure 2 Typical Responsivity as a function of Wavelength



Photodiode C30619, C30641, C30642, C30665 and C30723 Series Large Area InGaAs PIN Photodiodes

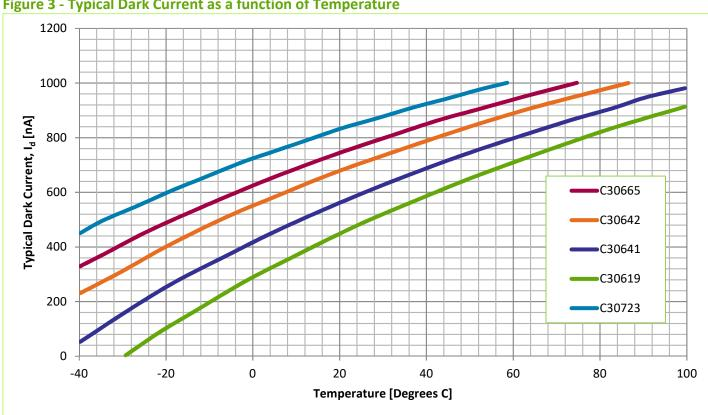


Figure 3 - Typical Dark Current as a function of Temperature

Figure 5 – Package information for C30619GH

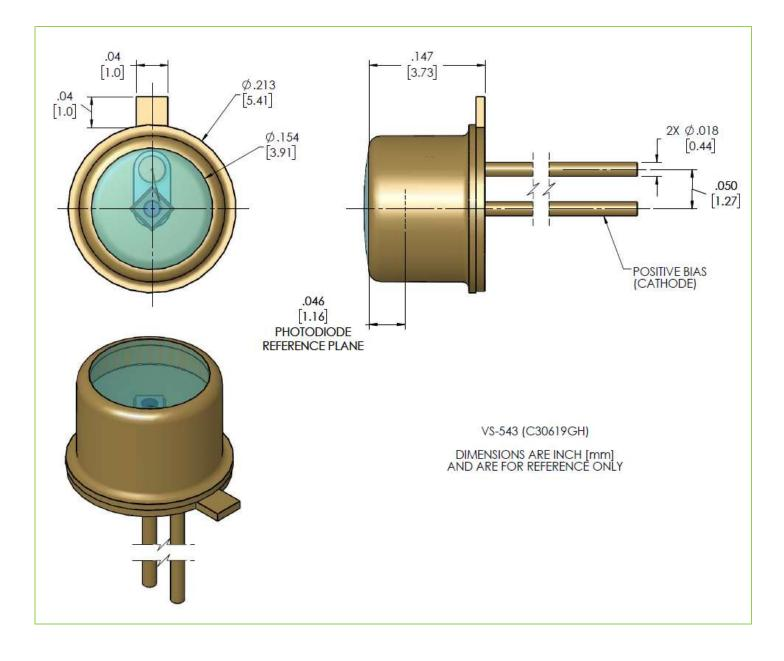


Figure 6 – Package information for C30641GH

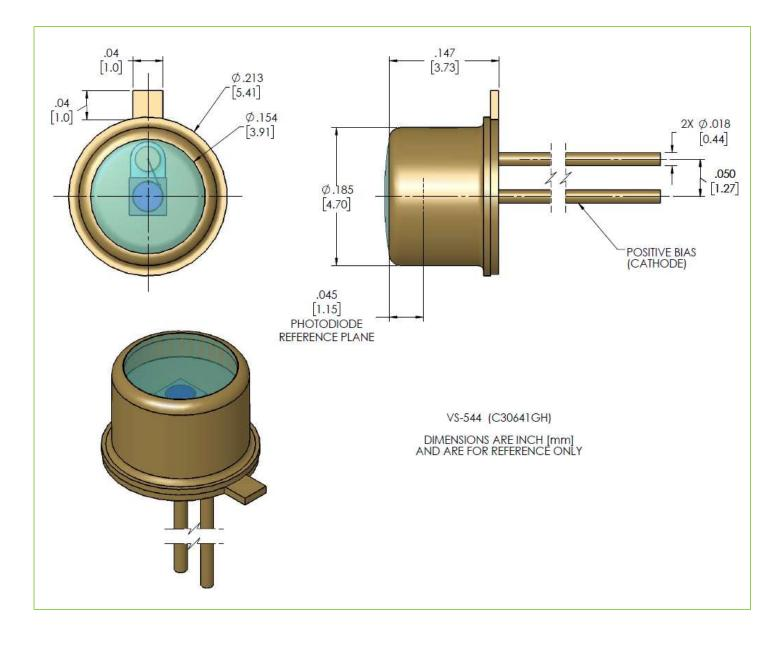


Figure 7 – Package information for C30642GH

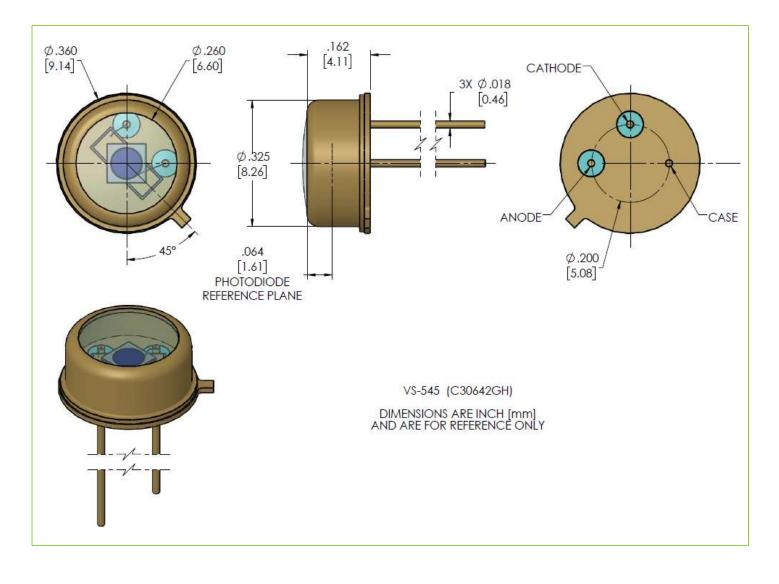


Figure 8 – Package information for C30665GH

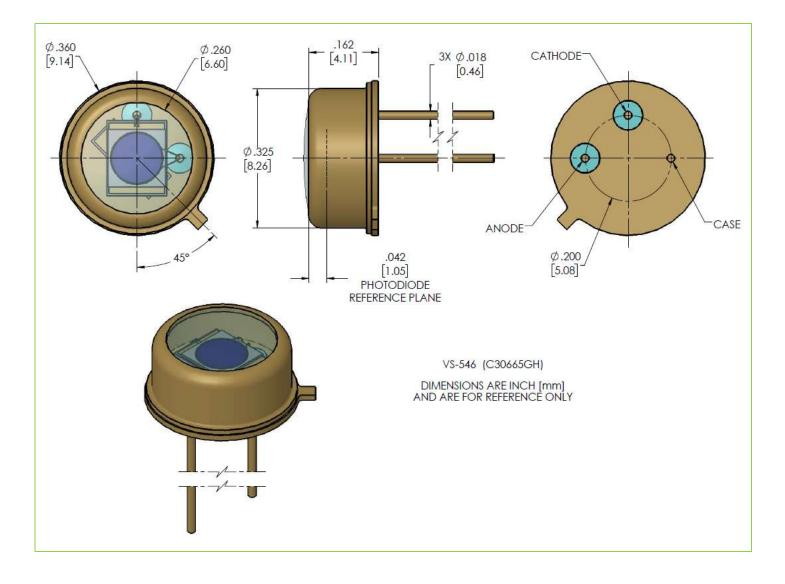
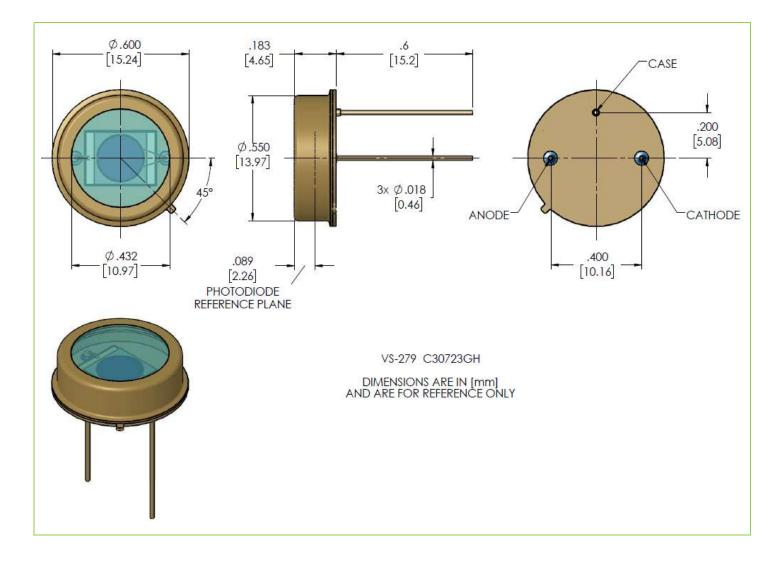


Figure 9 – Package information for C30723GH



Photodiode C30619, C30641, C30642, C30665 and C30723 Series Large Area InGaAs PIN Photodiodes

ESD warning

InGaAs PINs should only be handled at an ESD-safe work station.

RoHS Compliance

This series of InGaAs PINs are designed and built to be fully compliant with the European Union Directive 2002/95EEC – Restriction of the use of certain Hazardous Substances in Electrical and Electronic equipment.



Warranty

A standard 12-month warranty following shipment applies for all hermetically sealed devices. Any warranty is null and void if the photodiode window has been opened.

About Excelitas Technologies

Excelitas Technologies is a global technology leader focused on delivering innovative, customized solutions to meet the lighting, detection and other high-performance technology needs of OEM customers.

Excelitas has a long and rich history of serving our OEM customer base with optoelectronic sensors and modules for more than 45 years beginning with PerkinElmer, EG&G, and RCA. The constant throughout has been our innovation and commitment to delivering the highest quality solutions to our customers worldwide.

From analytical instrumentation to clinical diagnostics, medical, industrial, safety and security, and aerospace and defense applications, Excelitas Technologies is committed to enabling our customers' success in their specialty end-markets. Excelitas Technologies has approximately 5,000 employees in North America, Europe and Asia, serving customers across the world.

Excelitas Technologies 22001 Dumberry Road Vaudreuil-Dorion, Quebec Canada J7V 8P7 Telephone: (+1) 450.424.3300 Toll-free: (+1) 800.775.6786 Fax: (+1) 450.424.3345

detection@excelitas.con

European Headquarters Excelitas Technologies GmbH & Co. KG Wenzel-Jaksch-Str. 31 D-65199 Wiesbaden Germany Telephone: (+49) 611 492 430 Fax: (+49) 611 492 165 detection.europe@excelitas.com Excelitas Technologies Singapore, Pte. Ltd. 8 Tractor Road Singapore 627969 Telephone: (+65) 6775 2022 (Main number) Telephone: (+65) 6770 4366 (Customer Service) Fax: (+65) 6778-1752 detection asia@excelitas.com



For a complete listing of our global offices, visit www.excelitas.com/ContactUs

© 2011 Excelitas Technologies Corp. All rights reserved. The Excelitas logo and design are registered trademarks of Excelitas Technologies Corp. All other trademarks not owned by Excelitas Technologies or its subsidiaries that are depicted herein are the property of their respective owners. Excelitas reserves the right to change this document at any time without notice and disclaims liability for editorial, pictorial or typographical errors.